

60W 12V POWER SUPPLY

PS12-60W-GN / 28000509A CLASS 2

Product Description:

- · Constant voltage LED power supply
- Universal input voltage range
- Constant output voltage
- Connection cable with stripped cable end (length approx. 500 mm)
- Polarity identifiers, secondary + red / black
- Nominal lifetime up to 55,000 h (at 230Vac, full load, Tc 75°C)
- 5-year guarantee (for Tc: 75°C)
- Failure rate at 0.44% per 1000 hours
- Complies with CLASS C according to EN 61000-3-2
- Suitable for emergency installations according to EN 50172

Properties:

- Small design
- Low power loss
- Overtemperature and overload protection
- Short-circuit shutdown feature w/ automatic restart
- Surge protection
- SELV
- Type of protection: IP67
- Metal casing, encapsulated













ORDERING GUIDE

Type	PS12-60W-GN
Article Number	28000509A
Packaging Carton	10 pc(s).
Weight per pc.	1.1 lb (0.5 kg)
Carton Dimensions	14.57 x 11.02 x 4.72 in. 370 x 280 x 120 mm
Carton Weight	12.6 lb (5.7 kg)

SPECIFIC TECHNICAL DATA

Type	PS12-60W-GN
Max. Casing Temp Tc	194° F (90° C)
Output Voltage	12 V
Max. Input Power	83 W
Output Current Range	0 - 5.0 A
Max Output Voltage	13.2 V

STANDARD COMPLIANCE

Safety	Safety Standards
Certifications	UL879, MM, CLASS2, CE, RoSH, FCC

TECHNICAL DATA

Rated Supply Voltage	100 - 277 VAC
Input Voltage, AC	90 - 305 VAC
Input Voltage, DC	176 - 288 VDC
Max. Current Input	0.83A @ 100VAC
Mains Frequency	47 - 63 Hz
Efficiency (at 230 V, 50 Hz, full load)	> 85%
λ (at 230 V, 50 Hz, full load)	0.97
THD	< 20%
Output Voltage Tolerance	-0 / +10 %
No Load Power	0.5 W
Output Power (ta ≤ 60°C)	60 W
Output Power Range	0 - 60 W
Inrush Current	50 A
Turn On Time (Output)	≤ 0.5 s
Hold on Time at Power Failure (Output)	10 ms
Ambient Temperature Ta	-40° — +140° F (-40 ~ +60° C)
Storage Temperature T _S	-40° — +185° F (-40 ~ +85° C)
Dimensions (L x W x H)	9.37 x 1.58 x 0.83 in. (238 x 40 x 21 mm)
Hole Spacing	8.98 x 0.7 in. (228.1 x 18 mm)

REV: 01MAR2021

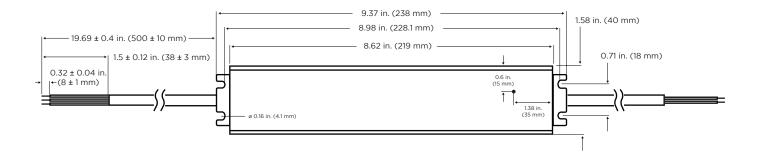
Data sheet subject to change without notice.



60W 12V POWER SUPPLY

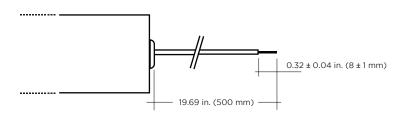
PS12-60W-GN / 28000509A CLASS 2

DIMENSION DRAWINGS



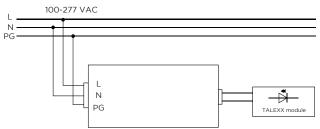


CONNECTION



Primary Cable		Secondary Cable		
L	Ν	PG	+	-
brown	blue	green/yellow	red	black

WIRING DIAGRAM



Installation instructions

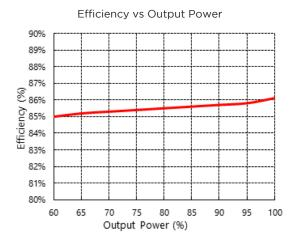
The switching of LEDs on secondary side is not permitted. A proper functioning of the LCU in combination with third party dimming devices (e.g. PWM) cannot be guaranteed.

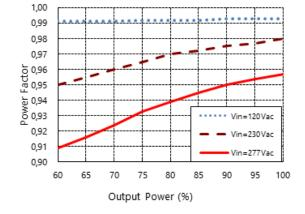


60W 12V POWER SUPPLY

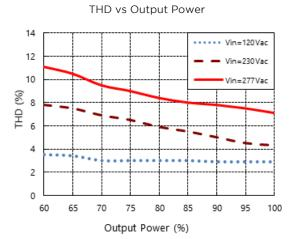
PS12-60W-GN / 28000509A CLASS 2

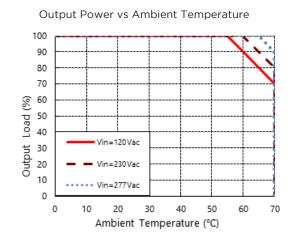
PERFORMANCE CURVE

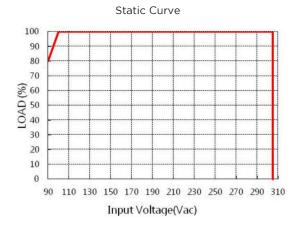


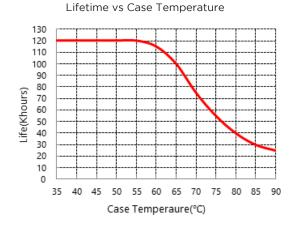


Power Factor vs Output Power











- The maximum case temperature Tc shall not exceed 194 °F (90°C) when used in end product.
- 2. These products are intended to be connect to a max. 20A branch circuit.
- These products are intended for use in dry and damp locations.
 - Required spacing between power supply according UL48.